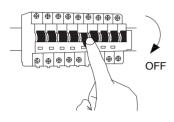
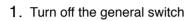
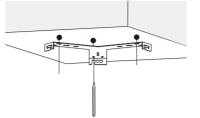
## NOVA LUCE

8105616

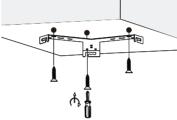


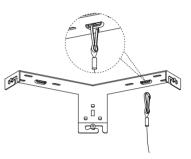




- 2. Mark where to drill holes
- 3. Drill on the marked areas

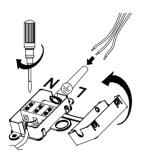




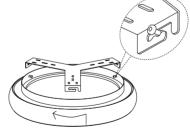


4. Apply plastic anchors

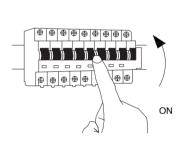
- 5. Apply screws
- 6. Make it stable



7. Connect the wires



8. Apply the product by rotating



9. Turn on the general switch

