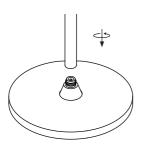
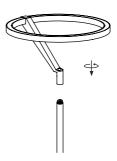
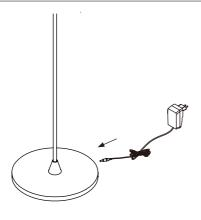
NOVA LUCE



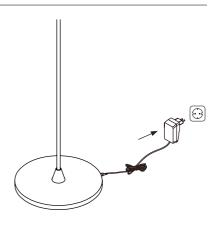
1. Fix the tube on the base by rotating



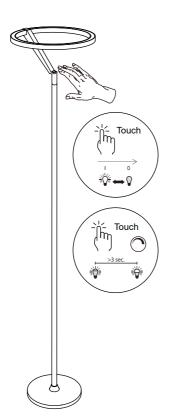
2. Asseble the parts by rotating



3. Insert the cord in the base



4. Plug it in the power



Touch the lamp to turn it on/ off & for changing the opacity

